

Passive Infrared Motion Detector PIR 20



Function / Adjustments / Mounting

Function

PIR Motion Detectors do not emit any rays as indicated by their name Passive Infrared Motion Detector. When an object with a surface temperature other than that of the environment enters the detection area, its heat radiation is directed via lenses on sensor elements and triggers a switching operation.

Field adjustment PIR 20

The PIR 20 has 12 Fresnel lenses which are fitted directly into the cover of the housing. Two additional masking diaphragms are supplied with every unit (1 for replacement). This diaphragms can be clipped into the cover when required and can be notched or cut out individually. Thus, each open lens (= 1 field segment on the floor) can be masked individually.

Some field diagrams

Drawn up for 2 m mounting height.

Note: Moving door panels should not reach into the detection area. Check the adjusted detection area by moving a bare hand or a burning lighter 3 to 5 cm above the floor.





New zoom technique

Patent has been applied for for this concept which was put into practice by our development engineers. The detection angles are infinitely adjustable between pos. 0 and 10 by means of a zooming screw. The detection range which is defined by the opening of the Fresnel lenses, can be set accurately to the centimeter by the zooming adjustment.

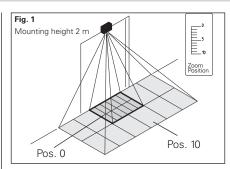
Field dimensions PIR 20

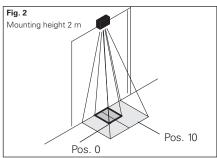
Largest fields (see fig. 1)

Without diaphragm – all lenses are open			
	Field dimension	Zoom position	
min. field	800 x 1600 mm	0	
max. field	1500 x 3000 mm	10	

Smallest fields (see fig. 2)

Original diaphragm used – only two lenses are open				
	Field dimension	Zoom position		
min. field	200 x 300 mm	0		
max. field	$800 \times 1000 \text{ mm}$	10		



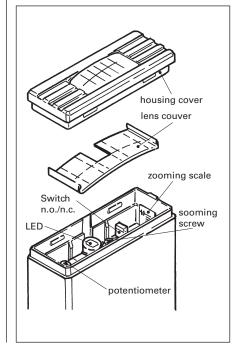


Note

The best depth of focus is at pos. 0. Zooming up to pos. 10 infinitely enlarges the detection fields in every direction, however reduces the marginal sharpness slightly.

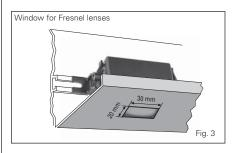
Electrical adjustments

- Switch active/passive (n.o./n.c.)
- Potentiometer for altering the temperature response threshold. At maximum sensitivity the required temperature difference to the environment is approx. ±0.5° C, at min. sensitivity approx. ±6° C.
- Fixed fall-delay time of 0.5 s



Benefits of the PIR 20

- Excellent possibilities for integration due to small dimensions (see fig. 3)
- Field adjustment accurate to the cm

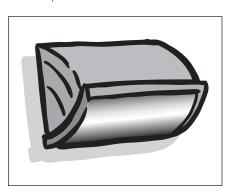


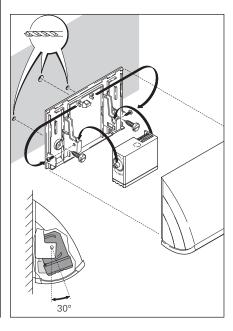
Drawbacks of the PIR 20

• Fall-delay time not adjustable as with the PIR 30

Accessories

Weather protective cover PIR 20

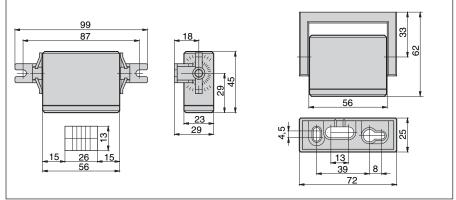




Technical data	PIR 20	
Field dimensions	adjustable by means of diaphragms and zoom technique – see page 2	
Detection range	max. frontal range 12 m	
Mounting height	recommended mounting height max. 3.5 m	
Sensitivity adjustment	by potentiometer	
Optics/lenses	12 Fresnel lenses + zoom technique	
Operating voltage	12-24 V AC / 12-30 V DC (-0 % / +15 %)	
Current consumption	approx. 15 mA at 24 V AC	
Power consumption	approx. 350 mW at 24 V AC	
Signal output	PIR 20/31	
	1 x potential-free change-over contact	
	switching voltage 48 V AC/DC	
	switching current 1 A	
	switching capacity max. 30 W / 60 VA	
Fall-delay time	0.5 s – fixed setting	
Switching mode	active/passive (normally open n.o./normally closed n.c.) with internal switch	
Function indication	LED red/green – red: lit when output active	
Connection	plug-in screw terminal	
Protection class	IP52	
Operating temperature	-40°C to +60°C (-40°F to 140°F)	
Weight	approx. 40 g without cable	
Housing/color	plastic, black ABS	
EMC compatibility	89/336 EEC, EN 61000-6-1, EN 61000-6-2	
Options	PIR 20	

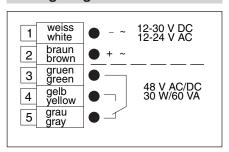
Dimensions

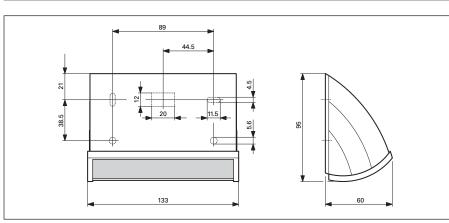
Housing colour white



Option – on request (please note on order)

Wiring diagrams







Applications

Door

- Pinching protection on all automatic doors, sliding doors, revolving doors, semi-circular doors etc.
- Integrated as jack plug for swing doors
- Small surface triggering sensor for limited space conditions
- Opening sensor for swing doors

Elevators / escalators / moving sidewalks

- Monitoring sensor for control of cabin access. No unintentional closing of the door while loading/unloading the elevator
- Starter for escalator/moving sidewalks

Train / bus / trolley-bus

- Encompassing monitoring of automatically closing vehicle doors
- Opening impulse for automatic doors inside trains







Ordering information

Article no.	Designation	Specification
212657	PIR 20/31	Signal output: relay; Colour: black
212658	PIR 20/31	Signal output: relay; Colour: white
Accessories		
212808	Weather protective cover	IP65

Scope of delivery

2 mounting brackets (for integration), 1 swivel bracket (for surface mounting),

2 lens diaphragms, 2 adhesive tapes (double-sided)

Your contact

Bircher Reglomat AG

Wiesengasse 20 CH-8222 Beringen

Telefon +41 52 687 11 11 Telefax +41 52 687 11 12

info@bircher.com

www.bircher-reglomat.com

Note:

Technical details and recommendations concerning our products are based on experience and are an aid for the orientation of the user. Details stated in our brochures and data sheets do not guarantee special properties of the products. This does not apply to special product properties confirmed in writing or individually on a case-by-case basis. Subject to technical alterations.